




New and Exciting tools in Air Quality Monitoring

Department of Environmental Quality

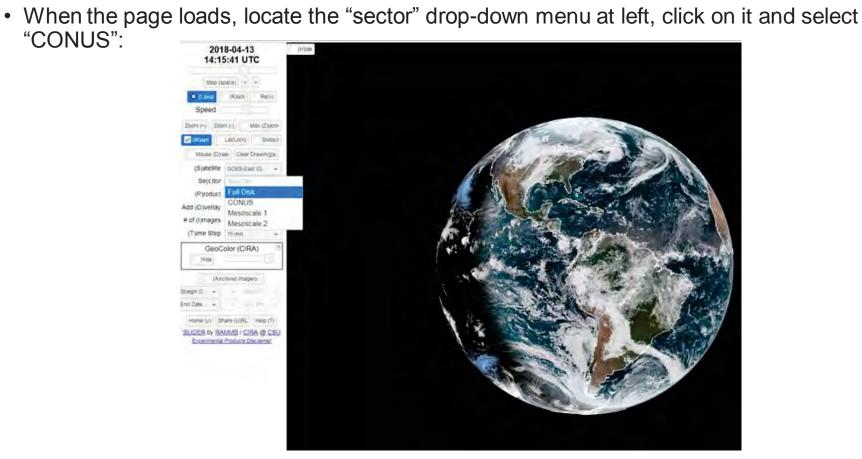


Links

• http://rammb-slider.cira.colostate.edu

• http://www2.ncair.org/airaware/forecast/DesignValues/predictor_NC.php








• Zoom in to the area of interest (in this case, we're going to look at Oklahoma where large

(T)me Step 1 on

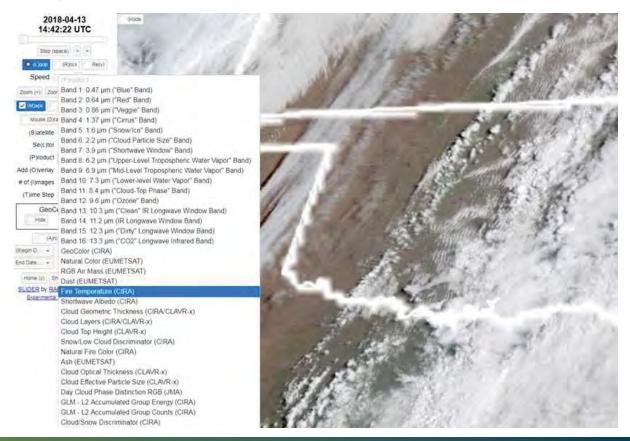
grassfires are ongoing):





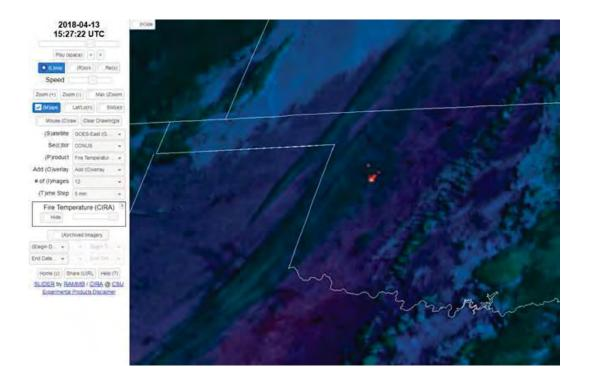


• In the Product drop-down menu, select "Fire Temperature"



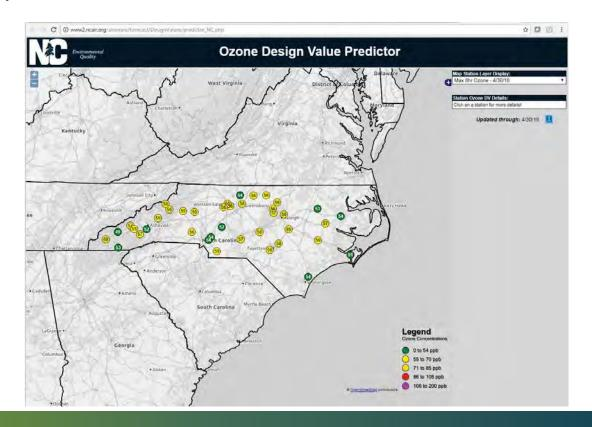


• Look for the bright orange and red dots as markers of where fires are.



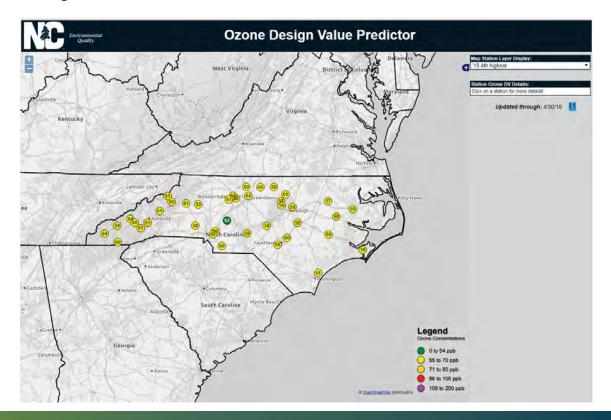


- Ozone Design Value page advertises a number of ozone-related features.
 - Daily max. ozone values



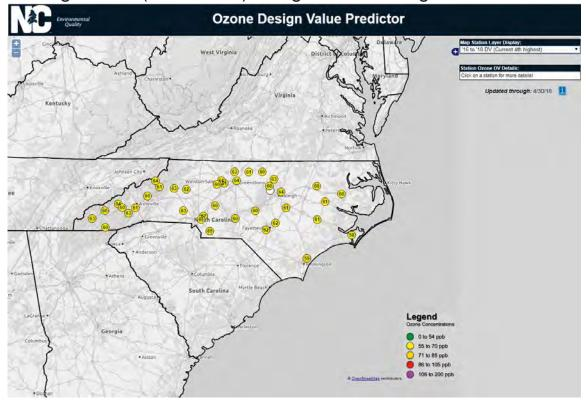


- Ozone Design Value page advertises a number of ozone-related features.
 - Annual 4th-highest values





- Ozone Design Value page advertises a number of ozone-related features.
 - Predicted Design Value (2016-2018) using current 4th-highest values





- Ozone Design Value page advertises a number of ozone-related features.
 - Critical 4th-highest value for exceedance by monitor.

